

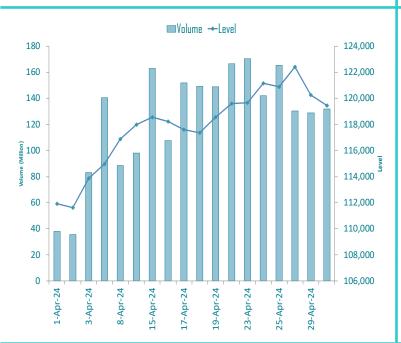
INVESTMENT MATTERS

30th April 2024

Market Review

Debt Market Review:

- Benchmark lending rate 6M KIBOR declined by 0.17% to 21.54% over the month. The latest cut-off for the T-Bills auction held stood at 21.66%, 20.38%, 20.90% for 3M, 6M, and 12M, respectively.
- CPI for the month of April 2024 was 17.34% compared to 20.68% for the previous month.

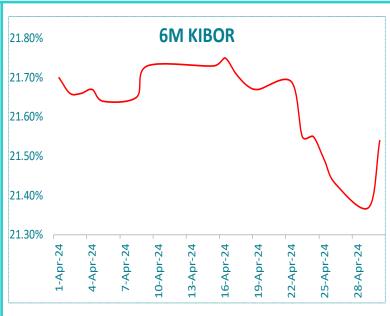


Equity Market Review:

KMI-30 Index increased by 6.30% over the month to end at 119,445 points. Average daily volume improved over the last month to 125mn. Foreign inflow of USD\$48.21mn (net) was recorded during the month.

Currency & Commodity Review:

- The PKR depreciated against the USD over the month by 0.13%, closing at PKR 278.3 at the interbank.
- Average crude prices increased by 5.32% and 4.95% from the previous month to end at US\$81.9 (WTI) & US\$87.9 (Brent) per barrel, respectively.



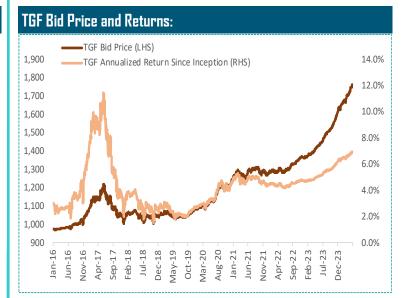
30th April 2024

Takaful Growth Fund (TGF)

Fund Objective:

TGF aims to provide stable returns with low volatility and a medium risk profile.

TGF invests in Shariah-compliant (i) deposits, (ii) Certificates of Investment (COI), (iii) government and corporate sukuk, and (iv) equities



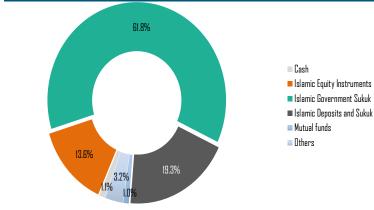
Fund Information:

Assets Under Management*	PKR 21.37 Billion
Launch Date	09-Feb-15
Bid Price At Inception	950.00
Bid Price*	1,759.85
Category	Balanced
Pricing Mechanism	Daily (Forward)
Management Fee	1.5% per annum
Expense Ratio CYTD	0.50%
Pricing Days	Monday-Friday
Risk Profile	Medium

*30th April 2024

Fund Performance:	
Calendar YTD Return	7.24%
One-Year Return	23.57%
Three-Year Annualised Return	12.07%
Five-Year Annualised Return	10.83%
Cumulative Return Since Inception Annualised Return Since Inception	85.25% 6.91%

Asset Allocation:



	Apr-24	Mar-24	
Cash	1.1%	0.5%	
Islamic Equity Instruments	13.6%	13.3%	
Islamic Government Sukuk	61.8%	71.1%	
Islamic Deposits and Sukuk	19.3%	14.3%	
Mutual Funds	1.0%	0.9%	
Others	3.2%	0.0%	
Equity Sector Allocation			
Oil & Gas Exploration Companies		29.6%	
Fertilizer		17.7%	
Commercial Banks		11.0%	
Power Generation & Distribution	1	0.6%	
Cement		8.6%	
Others	r A	22.6%	
Credit Quality of Portfolio			
ААА	8	32.3%	
AA+		7.8%	
AA-		5.5%	
A+ and Lower		4.4%	

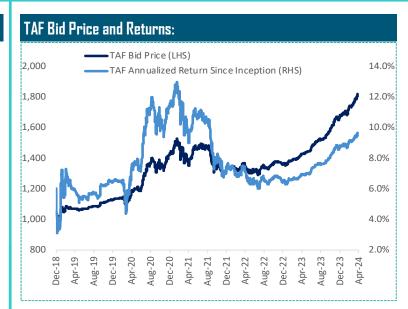
30th April 2024

Takaful Aggressive Fund (TAF)

Fund Objective:

TAF aims to provide superior Shariah-compliant risk-adjusted returns and has a high risk profile.

TAF invests in Shariah-compliant (i) equities, (ii) deposits, (iii) government and corporate sukuk, and (iv) Certificates of Investment (COI).



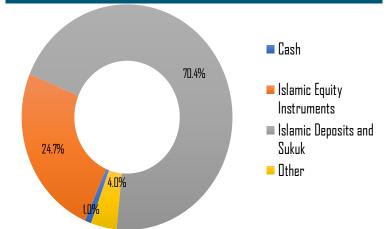
Fund Information:	
Assets Under Management*	PKR 1.21 Billion
Launch Date	04-Apr-17
Bid Price At Inception	950
Bid Price*	1,809.08
Category	Aggressive
Pricing Mechanism	Daily (Forward)
Management Fee	1.5% per annum
Expense Ratio CYTD	0.50%
Pricing Days	Monday-Friday
Risk Profile	High

*30th April 2024

Fund Performance:	
Calendar YTD Return	8.64%
One-Year Return	26.48%
Three-Year Annualised Return	9.98%
Five-Year Annualised Return	11.06%
Annualised Return Since Inception	9.53%

*All returns above are net of charges

Asset Allocation:



	Apr-24	Mar-24	
Cash	1.0%	1.0%	
Equity	24.7%	24.3%	
Other Debt	70.4%	79.1%	
Other	4.0%	-4.4%	
Equity Sector Allocation			
Oil & Gas Exploration Companies		30.0%	
Fertilizer		17.8%	
Cement		14.0%	
Technology & Communication		10.9%	
Power Generation & Distribution		10.8%	
<u>Others</u>		16.5%	
Credit Quality of Portfolio			
ΑΑΑ	l	65.2%	
AA+		11.2%	
ΑΑ-		12.3%	
A		11.3%	

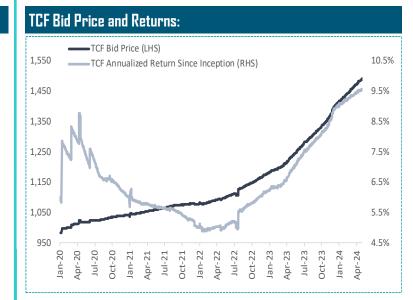
30th April 2024

Takaful Conservative Fund (TCF)

Fund Objective:

TCF aims to provide Shariah-compliant returns and has a low risk profile.

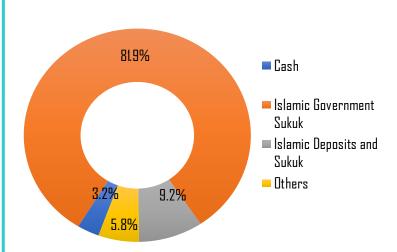
TCF invests in Shariah-compliant (i) deposits, (ii) government and (iii) Certificates of Investment (COI).



Fund Information:	
Assets Under Management*	PKR 2.57 Billion
Launch Date	23-May-19
Bid Price At Inception	950
Bid Price*	1,491.38
Category	Income Fund
Pricing Mechanism	Daily (Forward)
Management Fee	1.5% per annum
Expense Ratio CYTD	0.50%
Pricing Days	Monday-Friday
Risk Profile	Law

Asset Allocation:

Cash



Apr-24

3.2%

Mar-24

1.0%

*30th April 2024

Fund Performance:	
Calendar YTD Annualised Return	17.54%
One-Year Return	20.56%
Three-Year Annualised Return	12.11%
Annualised Return Since Inception	9.55%
Weighted average time to maturity (years)	2.23

Government Debt	81.9%	89.0%
Other Debt	9.2%	9.5%
Other	5.8%	0.5%
	Credit Quality of Portfolio	
AAA	87.7%	
AA	4.0%	
AA-	1.2%	
A+	3.2%	
A	4.0%	

*All returns above are net of charges